## Still

### **WORK CHAIR**

## Design Antti Olin

Good ergonomics and versatile adjustments are vital for making everyday work easier. The wide range of Still work chairs features both basic chairs with simple and easy adjustments as well as versatile, well-equipped work chairs for demanding use. Still is a light work chair with a modern design, also available with a mesh backrest.

#### Materials and finishing

Upholstery ISKU standard fabric collection and leather.

Cross base Black plastic. Castors or pads.

Accessories Armrests, neck rest, lumbar support, coat

hanger.

#### **Dimensions**

Width Depending on the chosen model.

Depth See datasheet accessories and measures.

Height

Seating height Standard 400-510 mm.

Cross base Ø 670 mm









**WORK CHAIR** 

Datasheet

#### 3058 Still Light

An excellent work chair with basic features and adjustments. With synchro 1 mechanism.

#### 3060 Still high S1AS JR (footring)

A high chair with a footring that fits particularly well for reception or cash work, laboratory use and with electrically adjustable tables and bar tables. Synchro 1 mechanism. Seating height 530 - 710 mm.

#### **3061 Still S1AS**

The movement resistance of the seat and back of the chair is adjusted automatically according to the weight of the user. Therefor this model makes the chair easy to use in shared workstations and as a conference chair. Synchro 1 mechanism

#### 3062 Stíll S2

This model celebrates with the high quality S2 synchromechanism that is equipped with wide adjustment ranges. These adjustments quarantee the user good seating ergonomics and seating comfort.

#### Example models:





S1AS

Synchro mechanism:

3058 Still light \$1 22 Armrest hard 2D





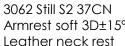
(always with pads)

-30°

3061 Still S1AS 26C Armrest soft 3D±15°

3061 Still S1AS 28/29 Mesh Armrest 3D 360°ALU









# Still

**WORK CHAIR** 

Datasheet

Accessories and measures



FEATURES	SEATING ANGLE	BACK ANGLE	WIDTH	HEIGHT	DEPTH	DEPTH ADJ.	HEIGHT ADJ.	WIDTH ADJ.	NECK REST	LUMBAR SUPPORT	COAT HANGER
S1AS MECHANISM	-5° / 0°	-32° / -7°									
S2 MECHANISM	-9° / +2°	-30° / +2°									
SEAT 2			470		480	100					
SEAT 3			495		480	50					
BACK 1			430	350			70				
BACK 2			430	510			70				
ВАСК 3			430	510			70		X		X
BACK 4			440	560			70				
BACK 5			440	560			70		X		X
BACK 6			440	560			70			X	
BACK 7			440	560			70		X	X	X
BACK 8 MESH			440	590			70		X		
BACK 9 MESH			440	590					X	X	
BACK 9 MESH (A)											
ARMREST HARD 2D							100	80			
ARMREST SOFT 3D±15						60	100	155			
ARMREST 3D 360						60	100	155			
ARMREST 3D 360 ALU						60	100	155			

\*Seating height as a standard 400-510mm. With higher gasspring +40mm and with lower -20mm.











Coat hanger















3D 360° 3D±15° 3D 360° ALU

# Still Light

**WORK CHAIR** 

Design Antti Olin

Good ergonomics and versatile adjustments are vital for making everyday work easier. The wide range of Still work chairs features both basic chairs with simple and easy adjustments as well as versatile, well-equipped work chairs for demanding use. Still Light is a work chair with a modern design, also available with a mesh backrest. It is an excellent work chair with basic features and adjustments. Available with or without armrests. Available with antimicrobial materials.

#### Materials and finishing

Upholstery ISKU standard fabric collection and leather.

Cross base Black plastic. Castors or pads.

Accessories Armrests, neck rest, lumbar support.

#### **Dimensions**

Width Depending on the chosen model, seat and back.

Depth See datasheet.

Height

Seating height Standard 400-510 mm.

Cross base Ø 670 mm







# Still Light

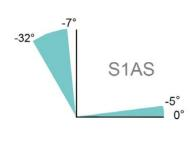
**WORK CHAIR** 

Datasheet

### 3058 Still Light

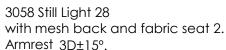
An excellent work chair with basic features and adjustments.

Still Light is equipped with synchro 1 (S1) mechanism that can be adjusted according to weight of the user. Backrest tilting angle with 3-step adjustment, and it can be locked to upright position. Armrests available as an accessory, with 4 different options. Semi-soft casters with brakes, height adjustment with gas spring, seat depth adjustment, and backrest height adjustment.



FEATURES	SEATING ANGLE	BACK ANGLE	WIDTH	HEIGHT	DEPTH	DEPTH ADJ.	HEIGHT AD.	WIDTH AD.	NECK REST	LUMBAR SUPPORT	COAT HANGER
S1AS MECHANISM	-5° / 0°	-32° / -7°									
SEAT 2			470		480	100					
SEAT 3			495		480	50					
BACK 1			430	350			70				
BACK 2			430	510			70				
BACK 3			430	510			70		X		X
BACK 4			440	560			70				
BACK 5			440	560			70		X		X
BACK 6			440	560			70			X	
BACK 7			440	560			70		X	Х	X
BACK 8 MESH			440	590			70		X		
BACK 9 MESH			440	590					X	X	
ARMREST HARD 2D							100	80			
ARMREST SOFT 3D±1	5					60	100	155			
ARMREST 3D 360						60	100	155			
ARMREST 3D 360 ALU	ı					60	100	155			







3058 Still Light 25CN with fabric seat 2 and back 5. Neckrest fabric. Armrest 3D±15°.





3D±15°





3D 360°



3D 360° ALU



Fabric











